NOTICE: This is the author's final version of a work that was accepted for publication in Royal Society Open Science. Changes resulting from the publishing process, such as editing, corrections, structural formatting, and other quality control mechanisms may not be reflected in this document.

A definitive version was subsequently published as: Neves, L., Martins, M., Correia, A. I., Castro, S. L., & Lima, C. F. (2021). <u>Associations</u> <u>between vocal emotion recognition and socio-emotional adjustment in children</u>. *Royal Society Open Science*, 8, Article 211412. https://royalsocietypublishing.org/doi/10.1098/rsos.211412

FUNDING: This work was funded by national funds through the Portuguese Foundation for Science and Technology (FCT) in the scope of the project PTDC/PSI-GER/28274/2017, awarded to C.F.L., and co-funded by the European Regional Development Fund (ERDF) through the Lisbon Regional Operational Programme (<u>LISBOA-01-0145-FEDER-028274</u>) and the Operational Programme for Competitiveness and Internationalisation (<u>POCI-01-0145-FEDER-028274</u>). The work also received support from other FCT grants (IF/00172/2015, SFRH/BD/135604/2018).

Associations Between Vocal Emotion Recognition and Socio-emotional Adjustment in Children

Leonor Neves^{1, a}, Marta Martins^{1, a}, Ana Isabel Correia¹, São Luís Castro²,

and César F. Lima^{1, 3}

¹Centro de Investigação e Intervenção Social (CIS-IUL), Instituto Universitário de Lisboa (ISCTE-IUL), Lisboa, Portugal

²Centro de Psicologia da Universidade do Porto (CPUP), Faculdade de Psicologia e de Ciências da Educação da Universidade do Porto (FPCEUP), Porto, Portugal ³Institute of Cognitive Neuroscience, University College London, London, UK

^a Joint first authors

Published in Royal Society Open science:

https://royalsocietypublishing.org/doi/10.1098/rsos.211412

Author Note

This work was funded by the Portuguese Foundation for Science and Technology (grants PTDC/PSI-GER/28274/2017 and IF/00172/2015 awarded to CFL; PhD studentship SFRH/BD/135604/2018 awarded to LN).

Correspondence concerning this article should be addressed to César F. Lima, Centro de Investigação e Intervenção Social (CIS-IUL), Instituto Universitário de Lisboa (ISCTE-IUL), Av. das Forças Armadas, 1649-026, Lisboa, Portugal. E-mail: cesar.lima@iscte-iul.pt

Abstract

The human voice is a primary channel for emotional communication. It is often presumed that being able to recognise vocal emotions is important for everyday socio-emotional functioning, but evidence for this assumption remains scarce. Here, we examined relationships between vocal emotion recognition and socio-emotional adjustment in children. The sample included 141 six- to eight-year-old children, and the emotion tasks required them to categorise five emotions (anger, disgust, fear, happiness, sadness, plus neutrality), as conveyed by two types of vocal emotional cues: speech prosody, and nonverbal vocalisations such as laughter. Socio-emotional adjustment was evaluated by the children's teachers using a multidimensional questionnaire of self-regulation and social behaviour. Based on frequentist and Bayesian analyses, we found that, for speech prosody, higher emotion recognition related to better general socio-emotional adjustment. This association remained significant even when the children's cognitive ability, age, sex, and parental education were held constant. Follow-up analyses indicated that higher emotional prosody recognition was more robustly related to the socio-emotional dimensions prosocial behaviour and cognitive and behavioural self-regulation. For emotion recognition in nonverbal vocalisations, no associations with socio-emotional adjustment were found. A similar null result was obtained for an additional task focussed on facial emotion recognition. Overall, these results support the close link between children's emotional prosody recognition skills and their everyday social behaviour.

Keywords: emotion recognition; vocal emotions; speech prosody; socio-emotional adjustment; children

Introduction

We perceive emotional information through multiple communication channels, including vocal and facial expressions. These channels offer a window into the emotions of others, and the ability to recognise the conveyed states is an integral part of everyday communication. Although most research has focused on facial expressions, the human voice is a major source of emotional information that reflects a primitive and universal form of communication (Ghazanfar & Rendall, 2008; Latinus & Belin, 2011). We can communicate vocal emotions via linguistic information but also via nonverbal cues. Hearing a scream, for instance, might indicate that someone needs help or that there is a threat nearby. Nonverbal emotional cues in the human voice can be divided into two domains: inflections in speech, so-called emotional prosody; and purely nonverbal vocalisations, such as laughter and crying, often called affective bursts (e.g., Grandjean, 2021).

Emotional prosody corresponds to suprasegmental and segmental modifications in spoken language during emotion episodes. Prosodic cues include pitch, loudness, *tempo*, rhythm, and timbre, as embedded in linguistic content (Grandjean et al., 2006; Schirmer & Kotz, 2006). Purely nonverbal vocalisations, on the other hand, do not contain any linguistic information (e.g., screams, laughter), and they represent a more primitive form of communication, sometimes described as the auditory equivalent of facial expressions (Belin et al., 2004). Prosody and nonverbal vocalisations rely on partly distinct articulatory and perceptual mechanisms (Pell et al., 2015; Scott et al., 2010). Based primarily on studies with adults, we know that listeners can accurately identify several positive and negative emotions from the two types of vocal emotional cues, even when they are heard in isolation and without contextual information (e.g., Castro & Lima, 2010; Cowen et al., 2019; Lima et al., 2013a; Sauter et al., 2010). But it has also been shown that emotion recognition accuracy is

higher for nonverbal vocalisations compared to prosody (Hawk et al., 2009; Kamiloglu et al., 2020; Sauter et al., 2013).

In development, soon after birth, infants can discriminate emotional expressions in nonverbal vocalisations (e.g., Soderstrom et al., 2017) and prosodic cues (e.g., Flom & Bahrick, 2007). Emotion recognition abilities improve throughout childhood and adolescence, although it is still not established when they peak (Amorim et al., 2019; Grossmann et al., 2010; Morningstar et al., 2018; Sauter et al., 2013). Infants and young children also show a general preference for auditory over visual information (e.g., tones *vs*. lights, Nava & Pavani, 2013; natural sounds *vs*. pictures, Wille & Ebersbach, 2016), which might extend to emotional cues. For instance, Ross et al. (2021) observed that children under the age of eight find it challenging to ignore vocal emotional cues in multimodal stimuli, even if explicitly asked to base their judgment on body cues alone.

Even though it is typically presumed that vocal emotion recognition skills are crucial for communication at any age, research has primarily focused on more basic acoustic, perceptual and neurocognitive aspects of these expressions (e.g., Grandjean, 2021; Schirmer & Kotz, 2006). Evidence for associations with broader aspects of everyday socio-emotional functioning remains relatively scarce, particularly in normative samples. Socio-emotional functioning has been defined as a multidimensional and broad concept (Edwards & Denham, 2018). It includes the ability to understand our own and others' emotions, to regulate our own behaviour, and to establish and maintain relationships (Denham et al., 2015; Murray et al., 2015). These processes start to develop early in life and are linked to health outcomes and well-being (Nelis et al., 2011; Ogren & Johnson, 2020).

Studies on clinical populations are suggestive of a link between vocal emotional processing and socio-emotional functioning, both in adult (e.g., Amminger et al., 2012; Jaywant & Pell, 2009; Lima et al., 2013b) and paediatric samples (Deveney et al., 2012;

Morningstar et al., 2019; O'Nions et al., 2017). For instance, youth with severe mood dysregulation and bipolar disorder (Deveney et al., 2012), and with depressive symptoms (Morningstar et al., 2019), show impaired recognition of emotional prosody. There are fewer studies on healthy samples, but they point in the same direction. Carton et al. (1999) showed that better emotional prosody recognition was associated with better self-reported relationship well-being in healthy adults, even after controlling for depressive symptoms. Terracciano et al. (2003) also found that better emotional prosody recognition correlated with self-reported openness to experience, a trait linked to social behaviour engagement (e.g., Cabrera et al., 2006; Saef et al., 2018). We have shown that the ability to recognise laughter authenticity is associated with higher empathic concern and trait emotional contagion in adults (Neves et al., 2018). However, there are also null results regarding vocal emotion recognition and traits associated with social behaviour, such as agreeableness and extraversion (Furnes et al., 2019).

Children, like adults, make use of vocal emotions in social interactions, and it is important to understand how this relates to their socio-emotional adjustment, given that childhood is a pivotal period for socio-emotional development (Edwards & Denham, 2018; Denham et al., 2015). Studies with pre-schoolers found that higher emotional prosody recognition correlates with higher peer-rated popularity and lower teacher-rated emotional/behavioural problems (Nowicki & Mitchell, 1998), as well as with lower parentrated hyperactivity and conduct problems (Chronaki et al., 2015). Studies with school-age children have also documented associations between emotional prosody recognition and socio-emotional variables including self-reported social avoidance and distress (McClure & Nowicki, 2001), teacher-rated social competence (Leppänen & Hietanen, 2001; Rothman & Nowicki, 2004) and emotional and behavioural difficulties (Nowicki et al., 2019), and peerrated popularity (Leppänen & Hietanen, 2001; see also Baum & Nowicki, 1998). However, some of the identified associations are limited to particular groups (e.g., observed for girls, but not for boys; Leppänen & Hietanen, 2001; Nowicki & Mitchell, 1998), and null results have been reported too. For instance, pre-schoolers' emotional prosody recognition did not correlate with teacher-rated externalising problems (Nowicki & Mitchell, 1998) and parentrated internalising behaviour (Chronaki et al., 2015). Additionally, inferences have often been based on relatively small samples, typically less than 80 children, and the focus has been on prosody, leaving the other domain of vocal emotional cues – purely nonverbal vocalisations – unexplored. To our knowledge, only one study included nonverbal vocalisations, and the emphasis was on how children matched vocal with facial information (Scheerer et al., 2020). Other poorly understood questions are whether associations between vocal emotion recognition and socio-emotional functioning are specific and direct, or a consequence of general differences in cognitive abilities and socio-economic background. These general factors correlate with emotion recognition abilities (e.g., Erhart et al., 2019; Izard et al., 2000) and social functioning (e.g., Bellanti & Bierman, 2000; Dearing et al., 2006; Gilman et al., 2003), and they are often not considered as potential confounds (e.g., Chronaki et al., 2015; Leppänen & Hietanen, 2001).

In the current study, we asked whether vocal emotion recognition relates to socioemotional adjustment in six- to eight-year-old children. We covered emotional speech prosody and nonverbal vocalisations, and hypothesized that higher emotion recognition accuracy would be associated with better socio-emotional functioning. If children with a greater ability to recognise emotions from vocal cues are better at interpreting social information, this could favour everyday socio-emotional functioning outcomes, such as the willingness to be friendly and helpful with others, and the ability to stay calm and focused. Participants completed forced-choice emotion recognition tasks focused on the two types of vocal emotional cues. Their teachers were asked to evaluate children's socio-emotional functioning using The Child Self-Regulation and Behaviour Questionnaire (CSBQ; Howard & Melhuish, 2017). This is a multidimensional measure, which allows for an analysis of several socio-emotional dimensions (e.g., sociability, prosocial behaviour, emotional self-regulation), and it correlates with outcomes such as peer relationship problems and emotional symptoms (Howard & Melhuish, 2017). We predicted that children scoring higher on vocal emotion recognition would be rated by their teachers as more socio-emotionally competent in general. We also examined whether this putative association was limited to a particular group of participants (e.g., girls), or driven by general cognitive and socio-economic factors. In other words, we tested if results remained significant when individual differences in age, sex, cognitive ability, and parental education are accounted for. This is relevant, considering the reviewed evidence that results can be distinct as a function of sex and age, and that cognitive and socio-economic factors can be associated with emotion recognition and social functioning, therefore being potential confounds.

More exploratory questions asked which socio-emotional functioning dimensions are more clearly linked to vocal emotion recognition, and whether associations between emotion recognition and social-emotional functioning are specific to the auditory domain, or are similarly seen across sensory modalities. In addition to the two vocal emotion recognition tasks, children also completed an emotion recognition task that focused on facial expressions. There is some evidence that better facial emotion recognition relates to fewer behavioural problems (Chronaki et al., 2015; Nowicki & Mitchell, 1998; Nowicki et al., 2019) and better self-regulation skills in children (Rhoades et al., 2009; Salisch et al., 2015). But null results have also been reported, namely regarding social avoidance and distress (McClure & Nowicki, 2001) and peer popularity (Leppänen & Hietanen, 2001). Moreover, studies that include the two sensory modalities (i.e., vocal and facial emotions) are relatively rare, and they have also reported mixed findings (e.g., McClure & Nowicki, 2001).

Participants

One hundred forty-eight children were recruited from elementary public schools in a metropolitan area in Northern Portugal (Porto). Seven were excluded due to neurological diseases (n = 2), atypically low general cognitive ability (Ravens' score < 25th percentile; n = 4), or lack of data regarding the socio-emotional measure (n = 1). The final sample included 141 children (73 boys) between six and eight years of age (M = 7.14 years, SD = 0.51, range = 6.34 - 8.89). They were 2nd graders from seven different classes, each with one teacher assigned for the entire year. All children were Portuguese native speakers and, according to parent reports, had normal hearing and no neurological/neurodevelopmental disorders (e.g., autism spectrum disorders). Parents' education varied from four to 19 years (M = 10.98; SD = 3.46). Participants were tested as part of a longitudinal project looking at the effects of music training on emotion recognition and socio-emotional behaviour.

An *a priori* power analysis with G*Power 3.1 (Faul et al., 2009) indicated that a sample size of at least 138 would be required to detect correlations of r = .30 or larger between variables, considering an alpha level of .05 and a power of .95. For regression models including five predictors (age, sex, parental education, general cognitive ability, and emotion recognition), a sample of at least 134 participants would be required to detect partial associations of r = .30 or larger between each predictor variable and socio-emotional adjustment.

This study was approved by the local ethics committee, Iscte – University Institute of Lisbon (reference 28/2019), and it was conducted in agreement with the Declaration of Helsinki. Written informed consent was obtained for all participants from a parent or legal guardian, and children gave verbal assent to participate.

Materials

Emotion Recognition Tasks

The children completed three emotion recognition tasks. Two of them were focused on vocal emotions, speech prosody and nonverbal vocalisations, and the third one on facial expressions. Each task included 60 trials, with 10 different stimuli for each of the following categories: anger, disgust, fear, happiness, sadness, and neutrality. The stimuli were part of validated corpora (speech prosody, Castro & Lima, 2010; nonverbal vocalisations, Lima et al., 2013a; facial expressions, Karolinska Directed Emotional Faces database, Goeleven et al., 2008) that have been frequently used (e.g., Agnoli et al., 2012; Correia et al., 2019, 2020; Lima & Castro, 2011; Lima et al., 2016; Lima et al., 2013b; Safar & Moulson, 2020). Speech prosody stimuli were short sentences (M = 1473 ms, SD = 255) with emotionally neutral semantic content (e.g., "O quadro está na parede", The painting is on the wall), produced by two female speakers to communicate emotions with prosodic cues alone. Nonverbal vocalisations consisted of brief vocal sounds (M = 966 ms, SD = 259) without linguistic content, such as laughs, screams, or sobs, and were produced by two adult female and two adult male speakers. Facial expressions consisted of colour photographs of male and female actors without beards, moustaches, earrings, eyeglasses, or visible make-up. Each photograph remained visible until participants responded. Based on validation data from adults, the average recognition accuracy for the stimuli used here was expected to be high (emotional prosody: 78.42%; nonverbal vocalisations: 82.20%; facial expressions: 82.98%).

Participants made a six-alternative forced-choice decision for each stimulus in each of the three tasks. They were asked to identify the expressed emotion from a list that included *neutrality, anger, disgust, fear, happiness, and sadness*. To improve children's engagement throughout the task, an emoji illustrating each emotional category was included on the response pad and on the laptop screen (visible after the stimulus' offset). Visual aids like

emojis or pictures are typically used in vocal emotion recognition tasks intended for children (e.g., Amorim et al., 2019; Correia et al., 2019; Sauter et al., 2013). Each task started with six practice trials (one per emotional category), during which feedback was given. After these trials, the stimuli were presented randomly across two blocks of 30 trials each (no feedback was given). Short pauses were allowed between blocks to ensure that children remained focused and motivated. Each task took approximately 12 minutes. The tasks were implemented using SuperLab Version 5 (Cedrus Corporation, San Pedro, CA), running on an Apple MacBook Pro laptop. Responses were collected using a seven-button response pad (Cedrus RB-740). Auditory stimuli were presented via headphones (Sennheiser HD 201).

The percentage of correct answers was calculated for each emotional category and task. Accuracy rates were then corrected for response biases using unbiased hit rates, or Hu, which were used for all analyses (Wagner, 1993; for a discussion of biases in forced-choice tasks see, e.g., Isaacowitz et al., 2007). Hu values represent the joint probability that a given emotion will be correctly recognised (given that it is presented), and that a given response category will be correctly used (given that it is used at all), such that they vary between 0 and 1. Hu = 0 when no stimulus from a given emotion is correctly recognised, and Hu = 1 when all the stimuli from a given emotion are correctly recognised (e.g., sad prosody), and the corresponding response category (sadness) is always correctly used (i.e., when there are no false alarms). Primary analyses were conducted using average scores for each task because we had no predictions regarding specific emotions.

Socio-emotional Adjustment

The Child Self-Regulation and Behaviour Questionnaire (CSBQ) is a 33-item educator-report (or parent-report) questionnaire that assesses children's socio-emotional behaviour (Howard & Melhuish, 2017). Scale items cover seven subscales: sociability (seven items, e.g., *Chosen as a friend by others*), externalising problems (five items, e.g., *Aggressive* *to children*), internalising problems (five items, e.g., *Most days distressed or anxious*), prosocial behaviour (five items, e.g., *Plays easily with other children*), behavioural selfregulation (six items, e.g., *Waits their turn in activities*), cognitive self-regulation (five items, e.g., *Persists with difficult tasks*), and emotional self-regulation (six items, e.g., *Is calm and easy-going*). Items are rated on a scale from 1 (*not true*) to 5 (*certainly true*). Individual item scores are then summed to produce total scores for each subscale (Howard & Melhuish, 2017). A global socio-emotional functioning score was also computed by averaging the means of the seven subscales, hereafter referred to as *general socio-emotional index*. For this purpose, scores for the externalising and internalising problems subscales were reversed so that higher scores indicated better socio-emotional adjustment across all subscales.

The CSBQ translation to European Portuguese followed the guidelines for adapting tests into multiple languages (e.g., Hambleton, 2005). Two European Portuguese native speakers independently translated the items of the original English CSBQ. They were fluent in English, and one of them (C.F.L.) is experienced in the adaptation of questionnaires and an expert in emotion processing. A single version of the questionnaire was obtained by sorting out the disagreements between the two translators. This version was then shown to two lab colleagues for a final check on language clarity and naturalness, and to discuss the matching between the original and the translated version.

The original CSBQ has sound psychometric properties (Howard & Melhuish, 2017), and in the current dataset internal consistency values were good-to-excellent (Cronbach's α = 0.85 for general socio-emotional index, ranging from α = 0.80 for externalising/internalising problems to α = 0.91 for cognitive self-regulation).

General Cognitive Ability

The Raven's Coloured Progressive Matrices were used as a measure of general nonverbal cognitive ability (Raven, 1947). All participants of the final sample performed within

12

the normative range (\geq 14 out of 36, M = 22.63, SD = 4.53, range = 14 – 33; norms for Portuguese 2nd graders; Simões, 1995).

Procedure

Children were tested individually in a quiet room at their school, in two experimental sessions lasting about 45 minutes in total. General cognitive ability was assessed in the first session and emotion recognition in the second one. The order of the emotion recognition tasks was counterbalanced across participants. Before the sessions, a parent completed a background questionnaire that asked for information about parental education and employment, and the child's history of health issues, such as psychiatric, neurological/neurodevelopmental disorders, and hearing impairments.

The CSBQ questionnaire was completed by the children's teacher. Having the teacher completing the questionnaire, instead of a parent, allowed us to maximize sample size, as it could be difficult to get all the 141 parents to return the questionnaire in a timely manner, and to minimize social desirability (for a similar approach, e.g., Leppänen & Hietanen, 2001; Nowicki et al., 2019). Additionally, many of the CSBQ items focus on interactions with peers and behaviours in the school context, which can be best documented by teachers. The teachers were blind to the hypothesis of the study. They had known the children for about one and a half years when they filled the questionnaire, having had the opportunity to interact with them and observe their behaviour on a daily basis.

Data Analysis

The data were analysed using standard frequentist *and* Bayesian analyses conducted with JASP Version 0.14.1 (JASP Team, 2020). A repeated-measures analysis of variance (ANOVA) with task (speech prosody, nonverbal vocalisations, and facial expressions) as within-subjects factor was performed to examine differences in emotion recognition across tasks. Pearson correlations and multiple regression analyses were used to test for associations

between our variables of interest. Holm-Bonferroni corrections for multiple comparisons were applied to p values, except in the case of follow-up exploratory analyses (focussed on specific emotions and specific dimensions of socio-emotional adjustment), for which uncorrected p values are reported. In addition to p values, a Bayes Factor (BF_{10}) statistic was estimated for each analysis using the default priors (correlations, stretched beta prior width = 1; t-tests, zero-centred Cauchy prior with scale parameter 0.707; linear regressions, JZS prior of r = .354; repeated-measures ANOVAs, zero-centered Cauchy prior with a fixed-effects scale factor of r = .5, a random-effects scale factor of r = 1, and a covariates scale factor of r = .354). Bayes factors consider the likelihood of the observed data given the alternative and null hypotheses. BF₁₀ values were interpreted according to Jeffreys' guidelines (Jarosz & Wiley, 2014; Jeffreys, 1961), such that values below 1 correspond to evidence in favour of the null hypothesis: values between 0.33 and 1 correspond to anecdotal evidence, between 0.10 and 0.33 to substantial evidence, between 0.03 and 0.10 to strong evidence, between 0.01 and 0.03 to very strong evidence, and less than 0.01 to decisive evidence. Values above 1 correspond to evidence for the alternative hypothesis: values between 1 and 3 correspond to anecdotal evidence, between 3 and 10 to substantial evidence, between 10 and 30 to strong evidence, between 30 and 100 to very strong evidence, and greater than 100 to decisive evidence. An advantage of Bayesian statistics is that they allow us to interpret null results and to draw inferences based on them.

The full data set can be found here:

https://osf.io/qfp83/?view_only=47031990843a48978ca8058e98118805.

Results

Emotion Recognition

Figure 1 shows children's accuracy in the emotion recognition tasks (see Supplementary Table S1 for statistics for each emotion, and Table S2 for confusion matrices). Average Hu scores were .41 for speech prosody (SD = .18; range = .04 - .85), .72 for vocalisations (SD = .11; range = .35 - .94), and .67 for faces (SD = .13; range .35 - .94). Performance was above the chance level (.17) for all three modalities, ps < .001, $BF_{10} > 100$, and there was no substantial departure from normality (skewness, range = -1.38 - 0.75; kurtosis, range = -1.36 - 2.64; Curran et al., 1996). A repeated measures ANOVA with task as within-subjects factor showed that performance differed significantly across tasks, F(2, 280) = 296.48, p < .001, $\eta^2 = .68$; $BF_{10} > 100$. It was lowest for prosody (prosody vs. vocalisations, p < .001, $BF_{10} > 100$; prosody vs. faces, p < .001, $BF_{10} > 100$) and highest for vocalisations (vocalisations vs. faces, p < .001, $BF_{10} > 100$). There was a positive correlation between the two vocal emotion recognition tasks (r = .32, p < .001, $BF_{10} > 100$), and between these and the faces task (prosody and faces, r = .40, p < .001, $BF_{10} > 100$; vocalisations and faces, r = .32, p < .001, $BF_{10} > 100$).

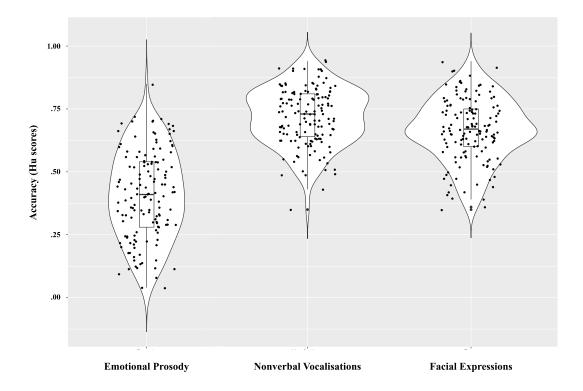


Figure 1. Individual results, box plots and violin plots depicting average emotion recognition scores (Hu) for emotional prosody, nonverbal vocalisations, and facial expressions.

Socio-emotional Adjustment

Scores for the general socio-emotional index and for each CSBQ subscale are presented in Figure 2. The general socio-emotional score was 3.75 on average, and it varied widely among children, from 2.27 to 4.85 (SD = 0.55). There was no substantial departure from normality in the CSBQ data (skewness, range = -0.63 – 0.86; kurtosis, range = -0.84 – 0.05; Supplementary Table S3; Curran et al., 1996). There were correlations among the CSBQ subscales (see Supplementary Table S4 and S5), as expected according to the published data (Howard & Melhuish, 2017).

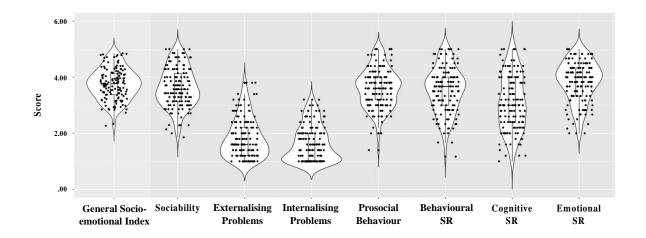


Figure 2. Individual results, box plots and violin plots depicting teacher reports on children's social-emotional adjustment, as assessed with the CSBQ questionnaire. SR = Self-regulation.

Cognitive and Socio-demographic Variables

Table 1 shows correlations between the main study variables – emotion recognition and general socio-emotional adjustment – and age, sex, parental education, and cognitive ability. Emotion recognition was not associated with demographic or cognitive variables, except for small correlations between emotional prosody recognition and parental education and cognitive ability. Socio-emotional adjustment was higher for girls compared to boys, and it was also higher for younger children and for those with higher parental education.

	Age	Sex	Parental Education (years)	Cognitive Ability
Emotion Recognition				
Emotional Prosody	.00	.21	.25*	.27*
-	0.11	0.18	8.05	22.14
Nonverbal Vocalisations	.14	63	.10	.02
	0.43	0.22	0.21	0.11
Facial Expressions	.05	-1.97	.10	.10
	0.13	1.06	0.22	0.21
General Socio-emotional Index	32**	-2.97*	.42***	.22
	> 100	9.45	> 100	3.44

Table 1. Associations between the main study variables (emotion recognition and general

socio-emotional adjustment) and age, sex, parental education, and general cognitive ability.

Note. N = 141 for all analyses, except for those involving parental education, where n = 139. BF₁₀ values are indicated in italics. For Age, Parental Education and Cognitive Ability, values represent Pearson correlation coefficients; for Sex, they represent *t* values (two-tailed independent sample *t*-tests). * p < .05; ** p < .01; *** p < .001 (Holm Bonferroni-corrected).

Emotion Recognition and Socio-emotional Adjustment

In line with our prediction, we found decisive evidence for a correlation between higher emotion recognition in speech prosody and better general socio-emotional adjustment, r = .32, p < .001, BF₁₀ > 100. A similar correlation was not found for emotion recognition in nonverbal vocalisations, however, r = .10, p = .24. It was also not found for faces, r = .12, p = .33. For both vocalisations and faces, Bayesian analyses provided substantial evidence for the null hypothesis (vocalisations, BF₁₀ = 0.21; faces, BF₁₀ = 0.27)¹.

To exclude the possibility that the association between emotional prosody recognition and socio-emotional adjustment was due to cognitive or socio-demographic factors, we used multiple regression. We modelled socio-emotional adjustment scores as a function of age, sex, parental education, cognitive ability, and average accuracy on the emotional prosody recognition task. This model explained 30.77% of the variance, R = .58, F(5,133) = 13.26, p

¹ Because there was no substantial departure from normality in the data, our analyses were based on untransformed Hu values. However, the pattern of results remained similar when the models were repeated on arcsine transformed values (Wagner, 1993), as can be seen in Supplementary Analyses.

< .001, BF₁₀ > 100. Independent contributions were evident for age, partial r = -.30, p < .001, BF₁₀ = 49.10, sex, partial r = .22, p = .01, BF₁₀ = 3.06, and parental education, partial r = .28, p = .001, BF₁₀ = 28.68, but not for cognitive ability, p = .34, BF₁₀ = 0.17. Crucially, emotional prosody recognition made an independent contribution to the model, partial r = .27, p = .002, and the Bayesian analysis provided strong evidence for this contribution, BF₁₀ = 14.25. We calculated Cook's values and confirmed that this effect was not explained by extreme data points on the regression model (Cook's distance M = 0.01, SD = 0.01, range = 0.00 – 0.07). The partial association between emotional prosody recognition and socio-emotional adjustment is illustrated in Figure 3A.

Although we had no predictions regarding specific emotions, we wanted to ensure that the association between prosody recognition and socio-emotional adjustment was not driven by a single or small subset of emotions. Follow-up multiple regression analyses, conducted separately for each emotion, showed that positive partial correlations could be seen for most emotions, at significant or trend level: happiness, r = .23, p = .01, BF₁₀ = 3.81; anger, r = .22, p = .01, BF₁₀ = 3.20; fear, r = .21, p = .01, BF₁₀ = 2.26; and neutrality, r = .19, p = .03, BF₁₀ = 1.24. For sadness and disgust, the trend was in the same direction but did not reach significance: sadness, r = .12, p = .16, BF₁₀ = 0.30; disgust, r = .13, p = .12, BF₁₀ = 0.36. For completeness, an additional multiple regression was conducted including all emotions simultaneously (see Supplementary Table S6), and none of them contributed uniquely to socio-emotional outcomes ($p_s > .34$), likely because of the shared variance across them.

Socio-emotional Adjustment Dimensions

We also explored how emotional prosody recognition related to specific socioemotional dimensions, considering the CSBQ subscales: sociability, externalising problems, internalising problems, prosocial behaviour, behavioural self-regulation, cognitive selfregulation, and emotional self-regulation. This was inspected using multiple regressions, modelling scores on each CSBQ subscale as a function of age, sex, parental education, cognitive ability, and average accuracy on emotional prosody recognition. Results are detailed in Table 2. Associations were particularly clear for prosocial behaviour, cognitive self-regulation, and behavioural self-regulation, all supported by substantial evidence (*ps* < .02, 3.34 < BF₁₀ < 7.78). We calculated Cook's values and confirmed that the effects were not explained by extreme data points on the regression model: Cook's distance M = 0.01, SD =0.01 (Cook's distance range = 0.00 – 0.06 for prosocial behaviour; 0.00 – 0.05 for behavioural self-regulation; and 0.00 – 0.06 for cognitive self-regulation). Partial associations between emotional prosody recognition and these dimensions of socio-emotional adjustment are illustrated in Figure 3 B to D.

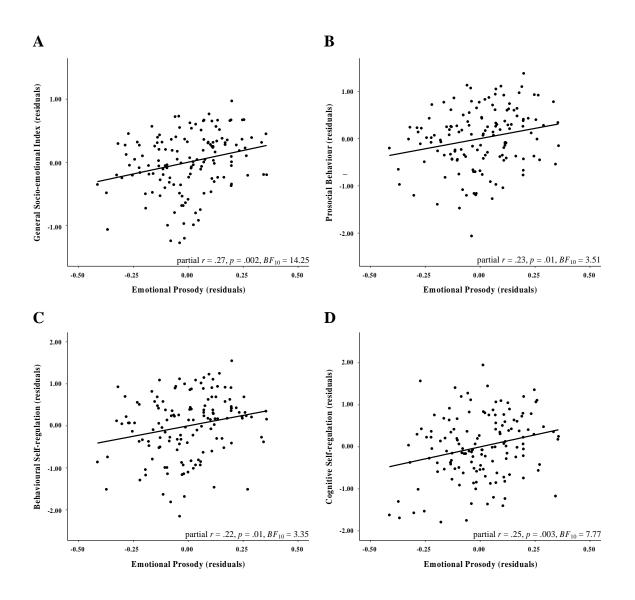


Figure 3. Partial regression plots illustrating the relationship between emotion recognition in speech prosody and general socio-emotional adjustment scores (A), prosocial behaviour (B), behavioural self-regulation (C), and cognitive self-regulation (D), after removing the effects of age, sex, parental education and cognitive ability. Grey shades represent 95% confidence intervals.

20

Table 2. Multiple regression analyses for each dimension of socio-emotional adjustment. Predictors were age, sex, parental education, cognitive

Model	Adj. <i>R</i> ²	F (5, 133)	BF_{10}	b^{a}	SE	B^{b}	t	CI 95%	Partial r	BF ₁₀ partial
Sociability	.19	7.46***	> 100							
Constant				5.76	.86		6.73***	[4.07, 7.46]		
Age				43	.11	31	-3.97***	[65,22]	33	> 100
Sex				.03	.11	.02	0.27	[19, .25]	.02	0.11
Parental Education				.04	.02	.18	2.08*	[.00, .07]	.18	0.91
Cognitive Ability				.01	.01	.06	0.69	[02, .04]	.06	0.14
Emotional Prosody				.76	.33	.19	2.34*	[.12, 1.40]	.20	1.62
Externalising Problems	.08	3.48**	2.64							
Constant				.96	.92		1.04	[86, 2.78]		
Age				.21	.12	.15	1.79	[02, .44]	.15	0.53
Sex				37	.12	26	-3.12**	[60,13]	26	12.34
Parental Education				02	.02	08	-0.86	[05, .02]	07	0.15
Cognitive Ability				.01	.01	.06	0.68	[02, .04]	.06	0.13
Emotional Prosody				28	.35	07	-0.79	[97, .41]	07	0.15
Internalising Problems	.19	7.52***	> 100							
Constant				78	.78		-1.00	[-2.33, .77]		
Age				.46	.10	.37	4.66***	[.27, .66]	.38	> 100
Sex				.03	.10	.02	0.27	[17, .22]	.02	0.11
Parental Education				02	.02	12	-1.46	[05, .01]	13	0.31
Cognitive Ability				02	.01	17	-1.99*	[05, .00]	17	0.77
Emotional Prosody				28	.30	08	-0.95	[87, .30]	08	0.17
Prosocial Behaviour	.19	7.31***	> 100							
Constant				3.62	1.86		4.23***	[1.93, 5.31]		
Age				19	.11	14	-1.73	[40, .03]	15	0.48
Sex				.27	.11	.19	2.46*	[.05, .48]	.21	2.16
Parental Education				.05	.02	.24	2.79**	[.01, .08]	.24	4.93

ability, and emotional prosody recognition accuracy.

Running head: VOCAL EMOTIONS AND SOCIO-EMOTIONAL ADJUSTMENT

Cognitive Ability Emotional Prosody				.00 .86	.01 .32	.02 .22	0.20 2.66**	[02, .03] [.22, 1.51]	.02 .23	0.11 3.51
Behavioural SR	.19	7.56***	> 100	2.00	00		2.02**	[1.0.4.4.0.6]		
Constant				3.00	.99	0.0	3.03**	[1.04, 4.96]	10	
Age				14	.13	09	-1.14	[39, .11]	10	0.21
Sex				.40	.13	.25	3.21**	[.16, .65]	.27	16.34
Parental Education				.06	.02	.24	2.87**	[.02, .10]	.24	6.11
Cognitive Ability				00	.02	02	-0.21	[03, .03]	02	0.11
Emotional Prosody				.99	.38	.21	2.64**	[.25, 1.74]	.22	3.35
Cognitive SR	.43	21.47***	> 100							
Constant				2.59	1.02		2.54*	[.57, 4.62]		
Age				26	.13	18	-2.78**	[62,10]	23	4.76
Sex				.08	.13	.04	0.61	[18, .34]	.05	0.13
Parental Education				.11	.02	.37	5.13***	[.07, .15]	.41	> 100
Cognitive Ability				.06	.02	.27	3.82***	[.03, .09]	.31	> 100
Emotional Prosody				1.15	.39	.20	2.96**	[.38, 1.91]	.25	7.77
Emotional SR	.09	3.82**	5.05							
Constant				4.55	.92		4.92***	[2.72, 6.37]		
Age				17	.12	12	-1.43	[40, .06]	12	0.30
Sex				.32	.12	.23	2.74**	[.09, .55]	.23	4.34
Parental Education				.01	.02	.06	0.61	[03, .05]	.05	0.13
Cognitive Ability				02	.01	13	-1.42	[05, .01]	12	0.29
Emotional Prosody				.90	.35	.22	2.56*	[.20, 1.59]	.22	2.73

Note. SR - Self-regulation. * p < .05; ** p < .01; *** p < .001 (uncorrected p-values). ^a Unstandardized regression coefficient. ^b Standardized regression coefficient.

There were also significant associations between emotional prosody recognition and the dimensions of sociability and emotional self-regulation, but the level of evidence was weaker (ps < .03, $1.61 < BF_{10} < 2.74$). For the remaining two socio-emotional dimensions, externalising and internalising problems, emotional prosody recognition did not uniquely contribute to the models (ps > .33, $BF_{10} < 0.18$).

Discussion

In the current study, we asked whether individual differences in vocal emotion recognition relate to socio-emotional adjustment in children. We measured emotion recognition in two types of vocal emotions, speech prosody and nonverbal vocalisations. Socio-emotional adjustment was assessed through a multidimensional measure completed by the children's teachers. We found strong evidence for a positive association between speech prosody recognition and socio-emotional adjustment, based on both frequentist and Bayesian statistics. This association remained significant even after accounting for age, sex, parental education, and cognitive ability. Follow-up analyses showed that prosody recognition was more robustly linked to the socio-emotional dimensions prosocial behaviour, cognitive selfregulation, and behavioural self-regulation. For emotion recognition in nonverbal vocalisations, there were no associations with socio-emotional adjustment. A similar null result was found for the additional emotion recognition task focused on facial expressions.

Some prior studies have reported an association between children's emotional prosody recognition abilities and aspects of socio-emotional adjustment including behavioural problems (e.g., social avoidance and distress; McClure & Nowicki, 2001), peer popularity (e.g., Nowicki & Mitchell, 1998), and global social competence (e.g., Leppänen & Hietanen, 2001). However, results have been mixed (Chronaki et al., 2015; Nowicki & Mitchell, 1998) and often based on relatively small samples. It also remained unclear whether the associations are specific, or a result of factors such as parental education. The present study corroborates the association between emotional prosody recognition and socioemotional adjustment in a sample of six to eight-year-olds, and it indicates that this association is not reducible to cognitive or socio-demographic variables, namely age, sex, cognitive ability, and parental education. Emotional prosody cues help us build up a mental representation of other's emotional states (Grandjean, 2021), and prosody can convey a wide range of complex and nuanced states, such as verbal irony, sarcasm, and confidence (Cheang & Pell, 2008; Morningstar et al., 2018; Pell & Kotz, 2021). Interpreting prosodic cues might be challenging, as indicated by evidence (that we replicated) that emotion recognition accuracy is lower for emotional prosody compared to nonverbal vocalisations and facial expressions (e.g., Hawk et al., 2009; Kamiloglu et al., 2020; Sauter et al., 2013). This increased difficulty might be because prosodic cues are embedded in speech, which constrains acoustic variability (Scott et al., 2010). These stimuli are also more complex in that they include both lexico-semantic and prosodic cues, while in nonverbal vocalisations and facial expressions lexico-semantic information is not present. Children with an earlier and more efficient development of this complex ability might therefore be particularly wellequipped to navigate their social worlds.

In exploratory analyses focused on specific dimensions of socio-emotional adjustment, we found that children's ability to recognise emotional prosody was particularly related to prosocial behaviour and cognitive and behavioural self-regulation. These findings were based on uncorrected *p* values, but the fact that they were also supported by substantial Bayesian evidence suggest that they are meaningful. Prosociality is associated with positive social behaviours such as cooperation, altruism, and empathy (Jensen, 2016; Lockwood et al., 2014). The ability to recognise fearful facial expressions was found to be linked to adults' prosocial behaviour (Adolphs & Tusche, 2017; Marsh et al., 2007; Marsh et al., 2014). This could be because distress cues are a powerful tool to elicit care, and being able to 'read' them

could promote prosocial behaviours, such as helping a crying child (Marsh, 2019). Regarding vocal emotions, decreased cooperative behaviour was observed in adults towards partners displaying emotional prosody of anger, fear and disgust (Caballero & Díaz, 2019). However, this was found in a study focused on decisions to cooperate in a social decision-making paradigm, and participants' ability to recognise emotional prosody was not examined. To our knowledge, the current study is the first to show that emotional prosody recognition is positively linked to prosocial behaviour in school-aged children. It is possible that the ability to accurately interpret the emotional meaning of complex stimuli (such as speech) allows children to more readily deduce when to cooperate, share, or help others, all prosocial behaviour recognition relates to their prosocial behaviour will be important to better understand this finding.

Self-regulation includes behavioural and cognitive components, and we found associations with children's prosody recognition abilities for both. The behavioural component refers to the ability to remain on task, to inhibit behaviours that might not contribute to goal achievement, and to follow socially appropriate rules (Murray et al., 2015). The cognitive component is focused on more top-down processes related to problem-solving, focused attention and self-monitoring, which might support autonomy and task persistence. Prior evidence shows that pre-schoolers' recognition of facial expressions correlates with attention processes and behavioural self-regulation (Rhoades et al., 2009; Salisch et al., 2015), but evidence regarding vocal emotion recognition is scant. In view of evidence that attention can contribute to performance in emotional prosody tasks in adults (e.g., Borod et al., 2000; Lima et al., 2013b) and children (e.g., Filipe et al., 2018), it could have been that children who were more able to focus and remain on task were in a better position for improved performance. For instance, emotional prosody recognition requires listeners to maintain temporally dynamic information in working memory to inform interpretation, and self-regulation may covary with this type of attention (Hoffmann et al., 2012). However, although we found a correlation between cognitive ability and prosody recognition, thus replicating previous evidence, the association with self-regulation remained significant after cognitive ability was accounted for, making this explanation less likely. Alternatively, because the ability to decode emotional prosody supports a more efficient understanding of communicative messages (e.g., from parents or teachers), this might allow children to understand more easily the tasks they are expected to perform, the rules to follow, and the goals to achieve. Future studies assessing self-regulatory processes in more detail will be important to delineate the sub-processes driving the general associations uncovered here.

Contrasting with the findings for prosody, for nonverbal vocalisations we observed no associations with socio-emotional adjustment. To our knowledge, ours is the first study that systematically considers the two sources of vocal emotional cues - prosody and nonverbal vocalisations - in the context of associations with socio-emotional functioning. This matters because, despite both being vocal emotional expressions, they differ in their production and perceptual mechanisms (Pell et al., 2015; Scott et al., 2010), and indeed also seem to differ in their correlates. This null result seems unexpected, considering that nonverbal vocalisations reflect a primitive and universal form of communication (e.g., Sauter et al., 2010), thought to play an important role in social interactions. It could have been that our measures of emotion recognition and socio-emotional adjustment were not sensitive enough to capture the effect. But it could also be that variability in the processing of vocalisations does not play a major role for socio-emotional functioning in typically developing school-age children. Previous results indicate that children as young as five years are already proficient at recognizing a range of positive and negative emotions in nonverbal vocalisations, with average accuracy approaching 80%, and there is no improvement from five to 10 years for most emotions

(Sauter et al., 2013). Such proficiency is replicated here, and we also found that the range of individual differences is small when compared to prosody (see Figure 1). This could mean that, for most healthy school-age children, the ability to recognise nonverbal emotional vocalisations is already high enough for them to optimally use these cues in social interactions, such that small individual variation will not necessarily translate into measurable differences in everyday behaviour. This result will need to be followed up in future studies, however, to examine whether it replicates across different measures and age groups (e.g., including a broader range of emotions and a more comprehensive assessment of socio-emotional adjustment).

That performance on the additional facial emotion recognition task also did not correlate with socio-emotional adjustment corroborates the findings of some previous studies. McClure and Nowicki (2001) found that eight to 10-year-old children's ability to recognise facial expressions was not associated with dimensions of socio-emotional adjustment, namely social avoidance and distress. Leppänen and Hietanen (2001) also reported null results regarding peer popularity in a sample of seven to 10-year-olds. Moreover, Chronaki et al. (2015) found that pre-schoolers' ability to recognise facial expressions was not associated with parent-rated internalising problems. On the other hand, there is evidence that facial emotion recognition can relate to fewer behavioural problems in school-age children (e.g., Nowicki et al., 2019) and to better self-regulation in preschoolers (e.g., Salisch et al., 2015). These discrepancies across studies might stem from differences in samples' characteristics and measures. For instance, pre-schoolers (Salisch et al., 2015) compared to school-age children (McClure & Nowicki, 2001), and measures of peer-rated popularity (Leppänen & Hietanen, 2001) compared to measures of social avoidance and distress (McClure and Nowicki, 2001). Such possibilities will be clarified as more research is conducted on this topic. In the current study, based on a relatively large sample informed by power analyses,

Bayesian statistics provided in fact evidence for the null hypothesis. In line with our reasoning for nonverbal vocalisations, a tentative explanation is that children's proficiency at decoding facial emotions at this age is already high, such that the impact of individual variation in everyday life behaviour might be less apparent.

A limitation of the current study is the correlational approach. We provide evidence for an association between emotional prosody recognition and socio-emotional adjustment, but we cannot exclude the possibility that emotional prosody recognition skills are the result, not the cause, of better socio-emotional adjustment. Having more and better social interactions plausibly provides opportunities for children to learn about emotional expressions, and to hone their emotion recognition skills. Future systematic longitudinal research will be needed to establish causality, for example by testing whether an emotion recognition training program leads to improved social interactions. Another limitation is that we used vocal and facial stimuli produced by adults, and it would be interesting to know if similar results would be obtained with stimuli produced by children. Children can accurately recognise vocal expressions produced by participants of any age, but there is also evidence that they might perform better for stimuli produced by children their age (Amorim et al., 2019; Rhodes & Anastasi, 2012; but see McClure & Nowicki, 2001). Moreover, the emotional prosody task contained stimuli produced by female speakers only, whereas nonverbal vocalisations and facial expressions included both female and male actors. Because there is some previous evidence that the speaker's sex might influence vocal emotion recognition (e.g., Belin et al., 2008; Zuckerman et al., 1975; but see Amorim et al., 2019), we cannot exclude the possibility this might have contributed to the distinct results across tasks. Future studies should also extend our findings to different emotion recognition tasks to establish their generalizability. In line with previous studies (e.g., Amorim et al., 2019; Correia et al., 2019; Sauter et al., 2013), we have used visual aids (emojis) to make the task

more engaging and less reliant on linguistic/reading abilities, but at the same time this might have inflated performance and increased the reliance on auditory-visual matching processes. One last point is that we only used a teacher-report socio-emotional measure. Future work combining different socio-emotional measures, such as parent-report and performance-based tasks, would allow us to test these relationships more stringently.

In conclusion, the current study shows that emotional speech prosody recognition is associated with general socio-emotional adjustment in children. We also show that this association is not explained by cognitive and socio-demographic variables, and results were particularly robust for the socio-emotional dimensions prosocial behaviour and selfregulation (cognitive and behavioural components). These findings did not generalize to vocal emotional stimuli without linguistic information - nonverbal vocalisations - and were also not seen for facial expressions. Altogether, these results support the notion that emotional speech recognition skills play an important role in children's everyday social interactions. They also contribute to debates on the functional role of vocal emotional expressions, and might inform interventions aimed at fostering socio-emotional skills in childhood.

Data Availability

The dataset supporting this article is freely available for public use at the OSF platform: https://osf.io/qfp83/?view_only=47031990843a48978ca8058e98118805

Competing Interesting Statement

César F. Lima was a member of the Royal Society Open Science editorial board at the time of submission; however, they were not involved in the editorial assessment of the manuscript in any way.

Research Ethics

Ethical approval for the study protocol was obtained from the local Ethics Committee, ISCTE-IUL (reference 28/2019). Written informed consent was collected from all participants from a parent or legal guardian, and children gave verbal assent to participate.

Authors' Contributions

LN and MM participated in the design of the study, prepared the tasks, collected the data, conducted data analysis and interpretation, and drafted the manuscript. AIC collected the data, participated in data analysis, and helped draft the manuscript. SLC helped conceive and design the study, coordinated the study, and helped draft the manuscript. CFL conceived and designed the study, coordinated the study, participated in data analysis and interpretation, and drafted the manuscript. All authors gave final approval for publication.

Funding Statement

This work was funded by the Portuguese Foundation for Science and Technology (grants PTDC/PSI-GER/28274/2017 and IF/00172/2015 awarded to CFL; PhD studentship SFRH/BD/135604/2018 awarded to LN).

Acknowledgements

We thank the school administration, teachers, parents, and all the children who took part in the study.

References

- Adolphs, R., & Tusche, A. (2017). From faces to prosocial behavior: cues, tools, and mechanisms. *Current Directions in Psychological Science*, 26(3), 282-287. https://doi.org/10.1177/0963721417694656
- Agnoli, S., Mancini, G., Pozzoli, T., Baldaro, B., Russo, P. M., & Surcinelli, P. (2012). The interaction between emotional intelligence and cognitive ability in predicting scholastic performance in school-aged children. *Personality and Individual Differences*, 53(5), 660-665. https://doi.org/10.1016/j.paid.2012.05.020
- Amminger, G. P., Schäfer, M. R., Papageorgiou, K., Klier, C. M., Schlögelhofer, M., Mossaheb, N., Werneck-Rohrer, S., Nelson, B., & McGorry, P. D. (2012). Emotion recognition in individuals at clinical high-risk for schizophrenia. *Schizophrenia Bulletin*, 38(5), 1030-1039. https://doi.org/10.1093/schbul/sbr015
- Amorim, M., Anikin, A., Mendes, A. J., Lima, C. F., Kotz, S. A., & Pinheiro, A. P. (2019).
 Changes in vocal emotion recognition across the life span. *Emotion*, 21(2), 315-325.
 https://doi.org/10.1037/emo0000692
- Baum, K. M., & Nowicki, S. (1998). Perception of emotion: Measuring decoding accuracy of adult prosodic cues varying in intensity. *Journal of Nonverbal Behavior*, 22(2), 89-107. https://doi.org/10.1023/A:1022954014365
- Belin, P., Fecteau, S., & Bédard, C. (2004). Thinking the voice: Neural correlates of voice perception. *Trends in Cognitive Sciences*, 8(3), 129-135. http://doi.org/10.1016/j.tics.2004.01.008
- Belin, P., Fillion-Bilodeau, S., & Gosselin, F. (2008). The Montreal Affective Voices: a validated set of nonverbal affect bursts for research on auditory affective processing. *Behavior Research Methods*, 40(2), 531-539.
 https://doi.org/10.3758/BRM.40.2.531

- Bellanti, C. J., & Bierman, K. L. (2000). Disentangling the impact of low cognitive ability and inattention on social behavior and peer relationships. *Journal of Clinical Child Psychology*, 29(1), 66-75. https://doi.org/10.1207/S15374424jccp2901_7
- Borod, J. C., Pick, L. H., Hall, S., Sliwinski, M., Madigan, N., Obler, L. K., Welkowitz, J.,
 Canino, E., Erhan, H. M., Goral, M., Morrison, C., & Tabert, M. (2000). Relationships among facial, prosodic, and lexical channels of emotional perceptual processing. *Cognition & Emotion*, 14(2), 193-211. https://doi.org/10.1080/026999300378932
- Caballero, J. A., & Díaz, M. M. (2019). On the role of vocal emotions in social decisionmaking. *Current Psychology*, 1-15. https://doi.org/10.1007/s12144-019-00509-1
- Cabrera, A., Collins, W. C., & Salgado, J. F. (2006). Determinants of individual engagement in knowledge sharing. *The International Journal of Human Resource Management*, 17(2), 245-264. https://doi.org/10.1080/09585190500404614
- Carton, J. S., Kessler, E. A., & Pape, C. L. (1999). Nonverbal decoding skills and relationship well-being in adults. *Journal of Nonverbal Behavior*, 23(1), 91-100. https://doi.org/10.1023/A:1021339410262
- Castro, S. L., & Lima, C. F. (2010). Recognizing emotions in spoken language: A validated set of Portuguese sentences and pseudo-sentences for research on emotional prosody. *Behavior Research Methods*, 42,74–81. https://doi.org/10.3758/BRM.42.1.74
- Cheang, H. S., & Pell, M. D. (2008). The sound of sarcasm. *Speech Communication*, 50(5), 366-381. https://doi.org/10.1016/j.specom.2007.11.003
- Chronaki, G., Garner, M., Hadwin, J. A., Thompson, M. J., Chin, C. Y., & Sonuga-Barke, E. J. (2015). Emotion-recognition abilities and behavior problem dimensions in preschoolers: evidence for a specific role for childhood hyperactivity. *Child Neuropsychology*, 21(1), 25-40. https://doi.org/10.1080/09297049.2013.863273

- Correia, A. I., Branco, P., Martins, M., Reis, A. M., Martins, N., Castro, S. L., & Lima, C. F. (2019). Resting-state connectivity reveals a role for sensorimotor systems in vocal emotional processing in children. *NeuroImage*, 201, 116052. https://doi.org/10.1016/j.neuroimage.2019.116052
- Correia, A. I., Castro, S. L., MacGregor, C., Müllensiefen, D., Schellenberg, E. G., & Lima,
 C. F. (2020). Enhanced recognition of vocal emotions in individuals with naturally
 good musical abilities. *Emotion*. Advance online
 publication. https://doi.org/10.1037/emo0000770
- Cowen, A. S., Elfenbein, H. A., Laukka, P., & Keltner, D. (2019). Mapping 24 emotions conveyed by brief human vocalization. *American Psychologist*, 74(6), 698. https://doi.org/10.1037/amp0000399
- Curran, P. J., West, S. G., & Finch, J. F. (1996). The robustness of test statistics to nonnormality and specification error in confirmatory factor analysis. *Psychological Methods*, 1(1), 16–29. https://doi.org/10.1037/1082-989X.1.1.16
- Dearing, E., McCartney, K., & Taylor, B. A. (2006). Within-child associations between family income and externalizing and internalizing problems. *Developmental Psychology*, 42(2), 237. https://doi.org/10.1037/0012-1649.42.2.237
- Denham, S. A., Bassett, H. H., & Wyatt, T. (2015). The socialization of emotional competence. In J. E. Grusec & P. D. Hastings (Eds.), Handbook of socialization: Theory and research, 590-613. The Guilford Press
- Deveney, C. M., Brotman, M. A., Decker, A. M., Pine, D. S., & Leibenluft, E. (2012).
 Affective prosody labeling in youths with bipolar disorder or severe mood
 dysregulation. *Journal of Child Psychology and Psychiatry*, 53(3), 262-270.
 https://doi.org/10.1111/j.1469-7610.2011.02482.x

- Edwards, N. M., & Denham, S. (2018). *Early Social-Emotional Development*. Brookes Publishing
- Erhart, A., Dmitrieva, J., Blair, R. J., & Kim, P. (2019). Intensity, not emotion: The role of poverty in emotion labeling ability in middle childhood. *Journal of Experimental Child Psychology*, 180, 131-140. https://doi.org/10.1016/j.jecp.2018.12.009
- Faul, F., Erdfelder, E., Buchner, A., & Lang, A. G. (2009). Statistical power analyses using G* Power 3.1: Tests for correlation and regression analyses. *Behavior Research Methods*, 41(4), 1149-1160. https://doi.org/10.3758/BRM.41.4.1149
- Filipe, M. G., Frota, S., & Vicente, S. G. (2018). Executive functions and prosodic abilities in children with high-functioning autism. *Frontiers in Psychology*, 9, 359. https://doi.org/10.3389/fpsyg.2018.00359
- Flom, R., & Bahrick, L. E. (2007). The development of infant discrimination of affect in multimodal and unimodal stimulation: The role of intersensory redundancy. *Developmental Psychology*, 43(1), 238–252. https://doi.org/10.1037/0012-1649.43.1.238
- Furnes, D., Berg, H., Mitchell, R. M., & Paulmann, S. (2019). Exploring the effects of personality traits on the perception of emotions from prosody. *Frontiers in Psychology*, 10, 184. https://doi.org/10.3389/fpsyg.2019.00184
- Ghazanfar, A. A., & Rendall, D. (2008). Evolution of human vocal production. *Current Biology*, 18(11), R457-R460. https://doi.org/10.1016/j.cub.2008.03.030
- Gilman, S. E., Kawachi, I., Fitzmaurice, G. M., & Buka, S. L. (2003). Socio-economic status, family disruption and residential stability in childhood: relation to onset, recurrence and remission of major depression. *Psychological Medicine*, *33*(8), 1341. https://doi.org/10.1017/s0033291703008377

- Goeleven, E., De Raedt, R., Leyman, L., & Verschuere, B. (2008). The Karolinska Directed Emotional Faces: A validation study. *Cognition & Emotion*, 22, 1094-1118. https://doi.org/10.1080/02699930701626582
- Grandjean, D. (2021). Brain networks of emotional prosody processing. *Emotion Review*, *13*(1), 34-43. https://doi.org/10.1177/1754073919898522
- Grandjean, D., Bänziger, T., & Scherer, K. R. (2006). Intonation as an interface between language and affect. *Progress in Brain Research*, 156, 235-247. https://doi.org/10.1016/S0079-6123(06)56012-1
- Grossmann, T., Oberecker, R., Koch, S. P., & Friederici, A. D. (2010). The developmental origins of voice processing in the human brain. *Neuron*, 65, 852–858. https://doi.org/10.1016/j.neuron.2010.03.001
- Hambleton, R. K. (2005). Issues, designs, and technical guidelines for adapting tests into multiple languages and cultures. In R. K. Hambleton, P. Merenda, & C. D. Spielberger (Eds.), Adapting educational and psychological tests for cross-cultural assessment. Lawrence Erlbaum.
- Hawk, S. T., Kleef, G. A. V., Fischer, A. H., & Schalk, J. V. D. (2009). "Worth a thousand words": Absolute and relative decoding of nonlinguistic affect vocalizations. *Emotion*, 9, 293–305. https://doi.org/10.1037/a0015178
- Hofmann, W., Schmeichel, B. J., & Baddeley, A. D. (2012). Executive functions and selfregulation. *Trends in Cognitive Sciences*, 16(3), 174-180. https://doi.org/10.1016/j.tics.2012.01.006
- Howard, S. J., & Melhuish, E. (2017). An early years toolbox for assessing early executive function, language, self-regulation, and social development: Validity, reliability, and preliminary norms. *Journal of Psychoeducational Assessment*, 35(3), 255-275. https://doi.org/10.1177/0734282916633009

- Isaacowitz, D., Löckenhoff, C., Lane, R., Wright, R., Sechrest, L., Riedel, R., & Costa, P. (2007). Age differences in recognition of emotion in lexical stimuli and facial expressions. *Psychology and Aging*, 22, 147-159. https://doi.org/10.1037/0882-7974.22.1.147
- Izard, C. E., Schultz, D., Fine, S. E., Youngstrom, E., & Ackerman, B. P. (2000).
 Temperament, cognitive ability, emotion knowledge, and adaptive social behavior. *Imagination, Cognition and Personality*, *19*(4), 305-330.
 https://doi.org/10.2190/GVVR-FTTL-VH9H-KKEL
- Jarosz, A., & Wiley, J. (2014). What are the odds? A practical guide to computing and reporting Bayes factors. *The Journal of Problem Solving*, 7, 2–9. https://doi.org/10.7771/1932- 6246.1167
- Jaywant, A., & Pell, D. M. (2010). Listener impressions of speakers with Parkinson's disease. Journal of the International Neuropsychological Society: JINS, 16(1), 49. https://doi.org/10.1017/S1355617709990919
- Jeffreys, H. (1961). Theory of probability (3rd ed.). Oxford University Press.
- Jensen, K. (2016). Prosociality. *Current Biology*, 26(16), R748-R752. https://doi.org/10.1016/j.cub.2016.07.025
- Kamiloglu, R. G., Boateng, G., Balabanova, A., Cao, C., & Sauter, D. (2020, September 15).
 Many ways to sound good: Superior decoding of positive emotions from nonverbal vocalisations compared to speech prosody. https://doi.org/10.31234/osf.io/jqf8h
- Latinus, M., & Belin, P. (2011). Human voice perception. *Current Biology*, 21(4), R143-R145. https://doi.org/10.1016/j.cub.2010.12.033
- Leppänen, J. M., & Hietanen, J. K. (2001). Emotion recognition and social adjustment in school–aged girls and boys. *Scandinavian Journal of Psychology*, 42(5), 429-435. https://doi.org/10.1111/1467-9450.00255

- Lima, C. F., Brancatisano, O., Fancourt, A., Müllensiefen, D., Scott, S. K., Warren, J. D., & Stewart, L. (2016). Impaired socio-emotional processing in a developmental music disorder. *Scientific Reports*, 6. https://doi.org/10.1038/srep34911
- Lima, C. F., & Castro, S. L. (2011). Speaking to the trained ear: musical expertise enhances the recognition of emotions in speech prosody. *Emotion*, 11(5), 1021. https://doi.org/10.1037/a0024521
- Lima, C. F., Castro, S. L., & Scott, S. K. (2013a). When voices get emotional: A corpus of nonverbal vocalizations for research on emotion processing. *Behavior Research Methods*, 45(4), 1234-1245. https://doi.org/10.3758/s13428-013-0324-3
- Lima, C. F., Garrett, C., & Castro, S. L. (2013b). Not all sounds sound the same: Parkinson's disease affects differently emotion processing in music and in speech prosody. *Journal* of Clinical and Experimental Neuropsychology, 35(4), 373-392. https://doi.org/10.1080/13803395.2013.776518
- Lockwood, P. L., Seara-Cardoso, A., & Viding, E. (2014). Emotion regulation moderates the association between empathy and prosocial behavior. *PloS one*, *9*(5), e96555. https://doi.org/10.1371/journal.pone.0096555
- Marsh, A. A. (2019). The caring continuum: Evolved hormonal and proximal mechanisms explain prosocial and antisocial extremes. *Annual Review of Psychology*, 70, 347-371. https://doi.org/10.1146/annurev-psych-010418-103010
- Marsh, A. A., Kozak, M. N., & Ambady, N. (2007). Accurate identification of fear facial expressions predicts prosocial behavior. *Emotion*, 7(2), 239. https://doi.org/10.1037/1528-3542.7.2.239
- Marsh, A. A., Stoycos, S. A., Brethel-Haurwitz, K. M., Robinson, P., VanMeter, J. W., & Cardinale, E. M. (2014). Neural and cognitive characteristics of extraordinary

altruists. *Proceedings of the National Academy of Sciences*, *111*(42), 15036-15041. https://doi.org/10.1073/pnas.1408440111

- McClure, E. B., & Nowicki, S. (2001). Associations between social anxiety and nonverbal processing skill in preadolescent boys and girls. *Journal of Nonverbal Behavior*, 25(1), 3–19. https://doi.org/10.1023/A:1006753006870
- Morningstar, M., Dirks, M. A., Rappaport, B. I., Pine, D. S., & Nelson, E. E. (2019). Associations between anxious and depressive symptoms and the recognition of vocal socioemotional expressions in youth. *Journal of Clinical Child & Adolescent Psychology*, 48(3), 491-500. https://doi.org/10.1080/15374416.2017.1350963
- Morningstar, M., Nelson, E. E., & Dirks, M. A. (2018). Maturation of vocal emotion recognition: Insights from the developmental and neuroimaging literature. *Neuroscience & Biobehavioral Reviews*, 90, 221-230.
 https://doi.org/10.1016/j.neubiorev.2018.04.019
- Murray, D. W., Rosanbalm, K., Christopoulos, C., & Hamoudi, A. (2015). Self-regulation and toxic stress: Foundations for understanding self-regulation from an applied developmental perspective (OPRE Report, #2015-21), Washington, DC: U.S.
 Department of Health and Human Services, Office of Planning, Research and Evaluation, Administration for Children and Families
- Nava, E., & Pavani, F. (2013). Changes in sensory dominance during childhood: Converging evidence from the Colavita effect and the sound-induced flash illusion. *Child Development*, 84(2), 604-616. https://doi.org/10.1111/j.1467-8624.2012.01856.x
- Nelis, D., Kotsou, I., Quoidbach, J., Hansenne, M., Weytens, F., Dupuis, P., & Mikolajczak,
 M. (2011). Increasing emotional competence improves psychological and physical well-being, social relationships, and employability. *Emotion*, 11(2), 354.
 https://doi.org/10.1037/a0021554

Neves, L., Cordeiro, C., Scott, S. K., Castro, S. L., & Lima, C. F. (2018). High emotional contagion and empathy are associated with enhanced detection of emotional authenticity in laughter. *Quarterly Journal of Experimental Psychology*, 71(11), 2355-2363. https://doi.org/10.1177/1747021817741800

Nowicki, S., Bliwise, N., & Joinson, C. (2019). The Association of Children's Locus of Control Orientation and Emotion Recognition Abilities at 8 Years of Age and Teachers' Ratings of Their Personal and Social Difficulties at 10 Years. *Journal of Nonverbal Behavior*, 43(3), 381-396. https://doi.org/10.1007/s10919-019-00304-3

- Nowicki S., & Mitchell, J. (1998). Accuracy in identifying affect in child and adult faces and voices and social competence in preschool children. *Genetic, Social, and General Psychology Monographs*, 124(1), 39-60.
- Ogren, M., & Johnson, S. P. (2020). Intermodal emotion matching at 15 months, but not 9 or 21 months, predicts early childhood emotion understanding: A longitudinal investigation. *Cognition and Emotion*, *34*(7), 1-14. https://doi.org/10.1080/02699931.2020.1743236
- O'Nions, E., Lima, C. F., Scott, S. K., Roberts, R., McCrory, E. J., & Viding, E. (2017). Reduced laughter contagion in boys at risk for psychopathy. *Current Biology*, 27(19), 3049-3055. http://doi.org/10.1016/j.cub.2017.08.062

Pell, M. D., & Kotz, S. A. (2021). Comment: The next frontier: Prosody research gets interpersonal. *Emotion Review*, 13(1), 51-56. https://doi.org/10.1177/1754073920954288

Pell, M. D., Rothermich, K., Liu, P., Paulmann, S., Sethi, S., & Rigoulot, S. (2015).
Preferential decoding of emotion from human non-linguistic vocalizations versus speech prosody. *Biological Psychology*, *111*, 14-25.
https://doi.org/10.1016/j.biopsycho.2015.08.008

- Raven, J. C. (1947). Coloured Progressive Matrices Sets A, Ab, B. Oxford Psychologists Press Ltd.
- Rhoades, B. L., Greenberg, M. T., & Domitrovich, C. E. (2009). The contribution of inhibitory control to preschoolers' social–emotional competence. *Journal of Applied Developmental Psychology*, 30(3), 310-320.

https://doi.org/10.1016/j.appdev.2008.12.012

- Rhodes, M. G., & Anastasi, J. S. (2012). The own-age bias in face recognition: a metaanalytic and theoretical review. *Psychological Bulletin*, 138(1), 146. https://doi.org/10.1037/a0025750
- Ross, P., Atkins, B., Allison, L., Simpson, H., Duffell, C., Williams, M., & Ermolina, O. (2021). Children cannot ignore what they hear: Incongruent emotional information leads to an auditory dominance in children. *Journal of Experimental Child Psychology*, 204, 105068. https://doi.org/10.1016/j.jecp.2020.105068
- Rothman, A. D., & Nowicki, S. (2004). A measure of the ability to identify emotion in children's tone of voice. *Journal of Nonverbal Behavior*, 28(2), 67-92. https://doi.org/10.1023/B:JONB.0000023653.13943.31
- Saef, R., Woo, S. E., Carpenter, J., & Tay, L. (2018). Fostering socio-informational behaviors online: The interactive effect of openness to experience and extraversion. *Personality and Individual Differences*, 122, 93-98. https://doi.org/10.1016/j.paid.2017.10.009
- Safar, K., & Moulson, M. C. (2020). Three-month-old infants show enhanced behavioral and neural sensitivity to fearful faces. *Developmental Cognitive Neuroscience*, 42, 100759. https://doi.org/10.1016/j.dcn.2020.100759
- Salisch, V. M., Haenel, M., & Denham, S. A. (2015). Self-regulation, language skills, and emotion knowledge in young children from Northern Germany. *Early Education and Development*, 26(5-6), 792-806. https://doi.org/10.1080/10409289.2015.994465

- Sauter, D. A., Eisner, F., Calder, A. J., & Scott, S. K. (2010). Perceptual cues in nonverbal vocal expressions of emotion. *Quarterly Journal of Experimental Psychology*, 63(11), 2251-2272. https://doi.org/10.1080/17470211003721642
- Sauter, D. A., Panattoni, C., & Happé, F. (2013). Children's recognition of emotions from vocal cues. *British Journal of Developmental Psychology*, 31(1), 97-113. https://doi.org/10.1111/j.2044-835X.2012.02081.x
- Scott, S. K., Sauter, D., & McGettigan, C. (2010). Brain mechanisms for processing perceived emotional vocalizations in humans. In *Handbook of Behavioral Neuroscience* (Vol. 19, pp. 187-197). Elsevier. https://doi.org/10.1016/B978-0-12-374593-4.00019-X
- Scheerer, N. E., Shafai, F., Stevenson, R. A., & Iarocci, G. (2020). Affective Prosody
 Perception and the Relation to Social Competence in Autistic and Typically Developing
 Children. *Journal of Abnormal Child Psychology*, 48, 965-975.
 https://doi.org/10.1007/s10802-020-00644-5
- Schirmer, A., & Kotz, S. A. (2006). Beyond the right hemisphere: brain mechanisms mediating vocal emotional processing. *Trends in Cognitive Sciences*, 10(1), 24-30. https://doi.org/10.1016/j.tics.2005.11.009
- Simões, M. R. (1995). O Teste das Matrizes Progressivas Coloridas de Raven [The Raven Coloured Progressive Matrices test (RCPM)]. In L. Almeida, M. Simões & M.
 Gonçalves (Eds.), *Provas Psicológicas em Portugal* [Psychological tests in Portugal], 1-18. Braga: Associação dos Psicólogos Portugueses.
- Soderstrom, M., Reimchen, M., Sauter, D., & Morgan, J. L. (2017). Do infants discriminate non-linguistic vocal expressions of positive emotions? *Cognition and Emotion*, 31(2), 298-311. http://dx.doi.org/10.1080/02699931.2015.1108904

- Terracciano, A., Merritt, M., Zonderman, A. B., and Evans, M. K. (2003). Personality traits and sex differences in emotion recognition among African Americans and Caucasians. *Annals of the New York Academy of Sciences, 1000*, 309–312. https://doi.org/10.1196/annals.1280.032
- Wagner, H. (1993). On measuring performance in category judgment studies of nonverbal behavior. *Journal of Nonverbal Behavior*, *17*, 3-28. https://doi.org/10.1007/bf00987006
- Wille, C., & Ebersbach, M. (2016). Semantic congruency and the (reversed) Colavita effect in children and adults. *Journal of Experimental Child Psychology*, 141, 23-33. https://doi.org/10.1016/j.jecp.2015.07.015
- Zuckerman, M., Lipets, M. S., Koivumaki, J. H., & Rosenthal, R. (1975). Encoding and decoding nonverbal cues of emotion. *Journal of Personality and Social Psychology*, 32(6), 1068. https://doi.org/10.1037/0022-3514.32.6.1068